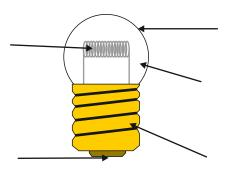
INCANDESCENT LAMPS (BULBS)

V.Ryan © 2009-2022 World Association of Technology Teachers

HELPFUL LINK: https://technologystudent.com/elec1/bulb1.htm

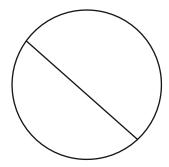
Complete the diagram of the bulb by labelling the various parts.

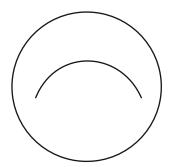
In the space below sketch a typical light bulb as used in a household light fitting.

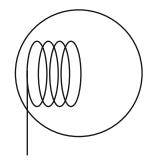


<u>SYMBOLS</u>

The incomplete symbols shown below all represent a bulb. Complete the symbols.

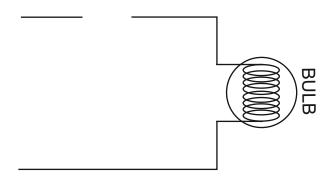






Complete the circuit below by adding a push switch and battery.

List and describe two advantages of replacing filament bulbs with LEDs.



B.			

Why are filament bulbs being replaced by low energy bulbs?