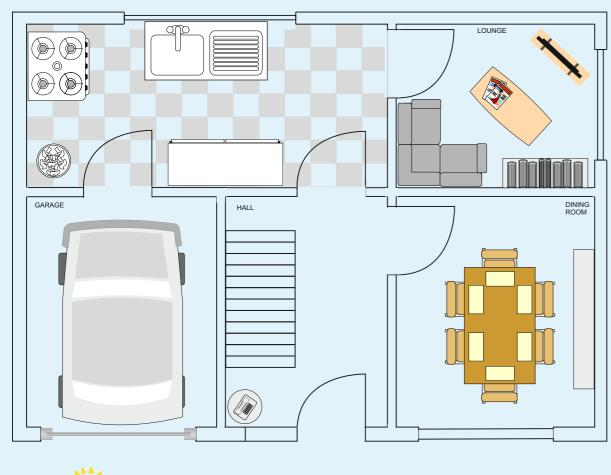
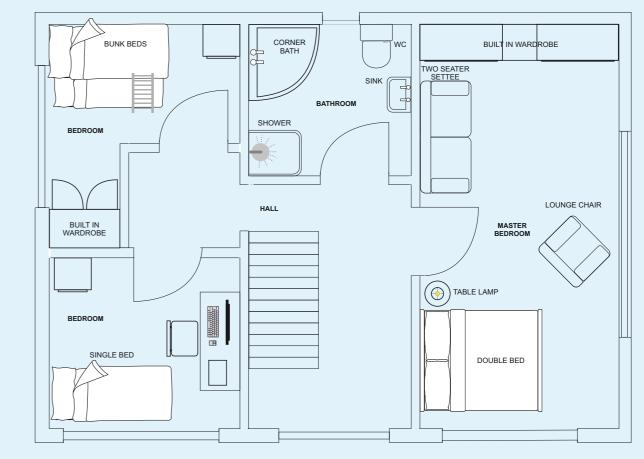
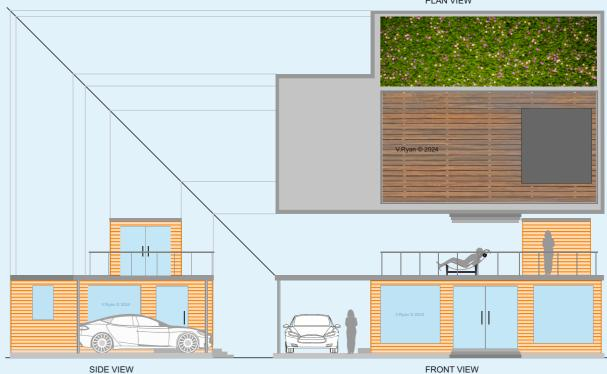
ARCHITECTURAL VIEWS AND PLANS https://www.facebook.com/groups/254963448192823/ WORLD ASSOCIATION OF TECHNOLOGY TEACHERS technologystudent.com © 2024 V.Ryan © 2024

EXERCISES









SIDE VIEW



PLAN VIEW



ARCHITECTURAL STYLES OF HOMES - IMAGES technologystudent.com © 2024 V.Rvan © 2024

WORLD ASSOCIATION OF TECHNOLOGY TEACHERS .facebook.com/groups/254963448192823/

RESEARCH DIFFERENT ARCHITECTURAL STYLES OF HOMES. PASTE THE STYLES / IMAGES THAT YOU LIKE ON THIS SHEET. NAME EACH STYLE.

NAMES OF SOME **HOUSE STYLES** MODERNIST HUF HOUSE **GOTHIC RIVAL** COTTAGE HOUSE STYLE BARN STYLE HOUSE TUDOR GEORGIAN MODULAR HOME ARTS AND CRAFTS **TOWN HOUSE**

HELPFUL LINK: https://technologystudent.com/despro2/architec2.html





ARCHITECTURAL STYLES OF HOMES - DESCRIPTIONS

technologystudent.com © 2024 V.Ryan © 2024 https://www.facebook.com/groups/254963448192823/ WORLD ASSOCIATION OF TECHNOLOGY TEACHERS

NAME AND DESCRIBE THE FEATURES OF EACH STYLE OF HOME THAT YOU RESEARCHED ON THE PREVIOUS SHEET

HELPFUL LINK: https://technologystudent.com/despro2/architec2.html



SHEET 1

ARCHITECTURAL PLANS - DESIGN TASK

DENT

WORLD ASSOCIATION OF TECHNOLOGY TEACHERS https://www.facebook.com/groups/254963448192823/ technologystudent.com © 2024 V.Ryan © 2024

THE DESIGN TASK - INITIAL RESEARCH

You are to design the arrangement of furniture, fixtures and fittings of a typical detached house. The house has two floors with the dining room, kitchen and lounge downstairs. Bedrooms and bathroom upstairs.

The sample key shows how a variety of furniture, fixtures and fittings look as a plan view (birds eye view). You can use examples from the key or develop your own designs. Think carefully about the style of furniture, fixtures and fittings.

Keep in mind, that there are certain pieces of furniture, fixtures and fittings that are essential in any house. List some that you think are essential:

Houses are very expensive in this location. It is said that a house is the most expensive single item a person / couple will ever buy.

Write down what you consider to be the price of the house seen below.

PRICE:

Would you prefer to own a detached house in a residential area (a housing estate) or a small flat in an exclusive riverside location? Explain your answer.



BACK

HELPFUL LINK:	https://technologystudent.com	/despro2/architec3.html
---------------	-------------------------------	-------------------------

FRONT

|--|

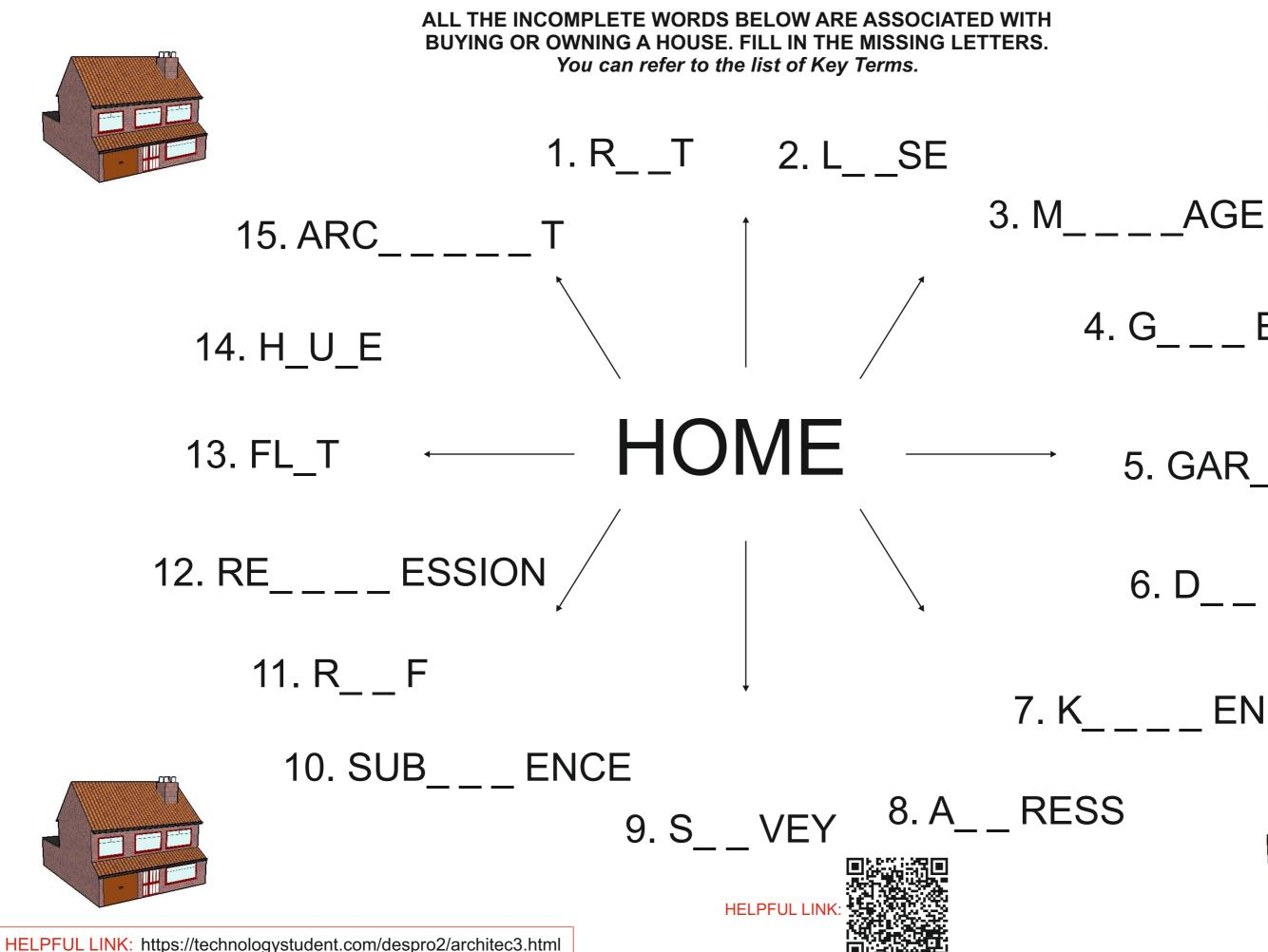
KENI
LEASE
ARCHITECT
HOUSE
FLAT
REPOSSESSION
ROOF
SUBSIDENCE
SURVEY
ADDRESS
KITCHEN
DOOR
GARAGE
GARDEN
MORTGAGE

QUESTIONS

RMS LISTED BELOW

SHEET 2

ARCHITECTURAL PLANS - DESIGN TASK



QUESTION



4. G EN

5. GAR E

6. D _ R



TASK - ARCHITECTURAL PLANS - PLAN / LAYOUT

HELPFUL LINK

technologystudent.com © 2024 CHNOLOGY TEACHERS https://www.facebook.com/groups/254963448192823/

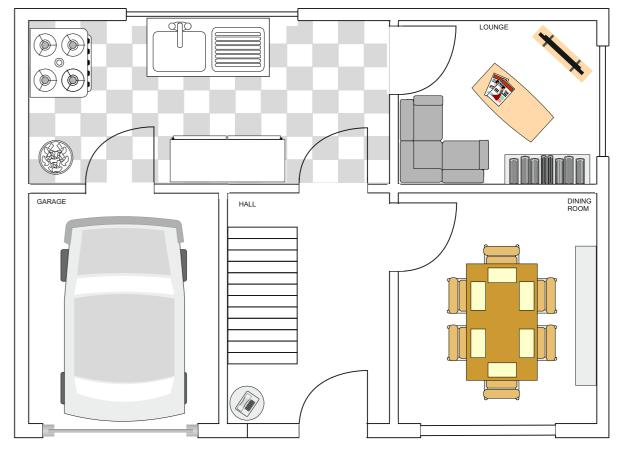
THE DESIGN TASK

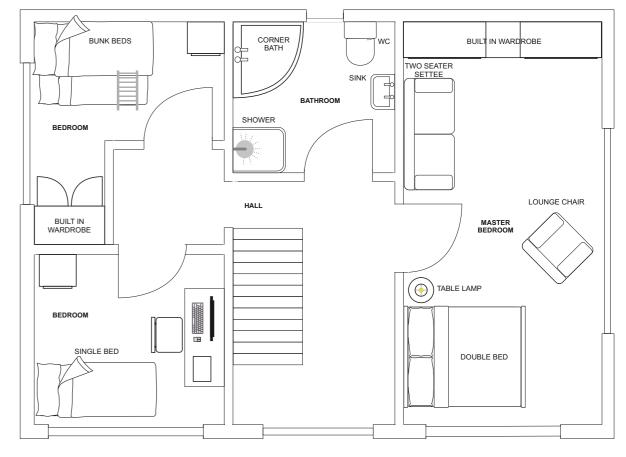
You are to design the arrangement of furniture, fixtures and fittings of a typical detached house. The house has two floors with the dining room, kitchen and lounge downstairs. Bedrooms and bathroom upstairs.

The sample key shows how a variety of furniture, fixtures and fittings look as a plan view (birds eye view). You can use examples from the key or develop your own designs. Think carefully about the style of furniture, fixtures and fittings. Keep in mind, that there are certain pieces of furniture, fixtures and fittings that are essential in any house.



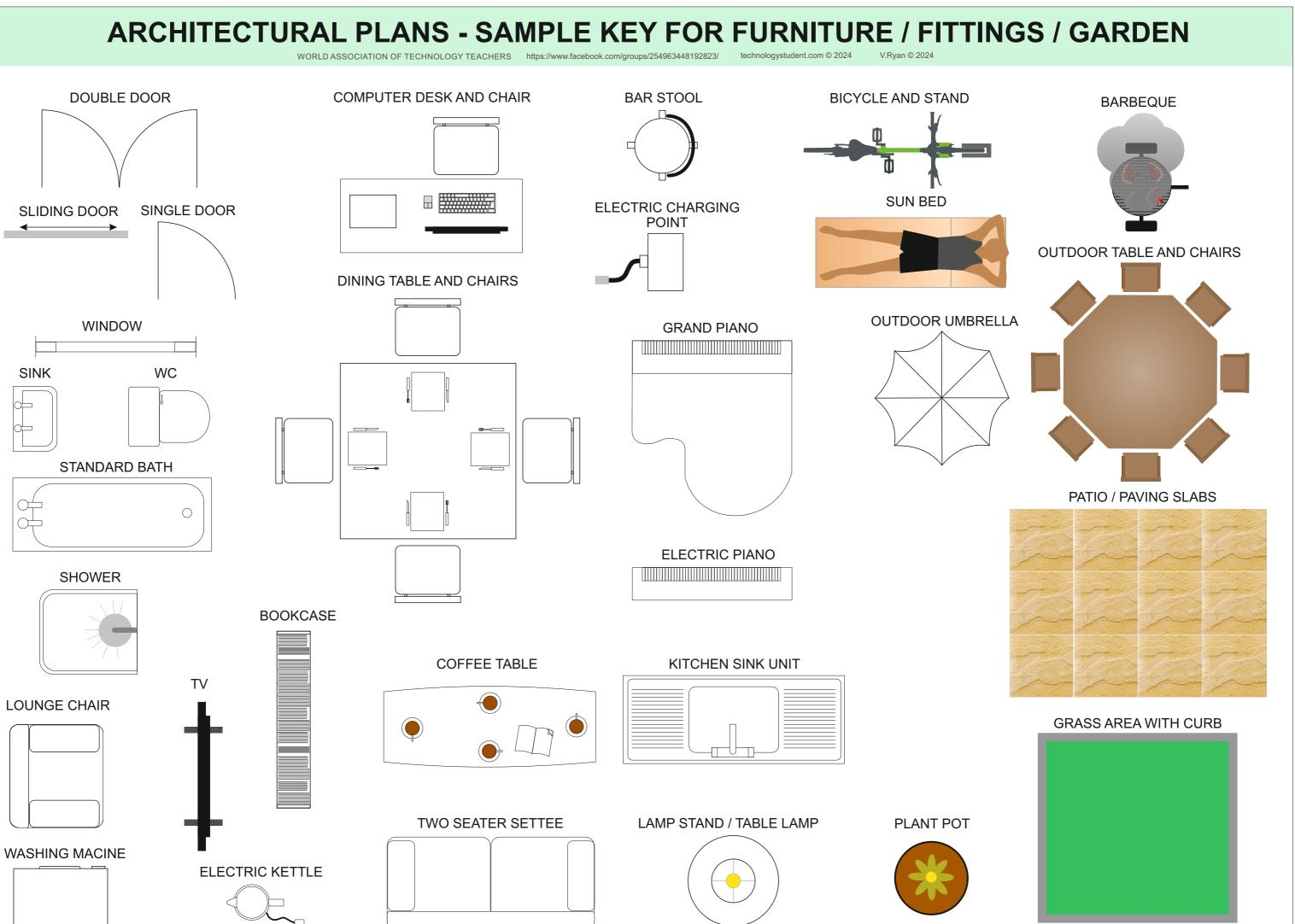
HELPFUL LINK: https://technologystudent.com/despro2/architec4.html

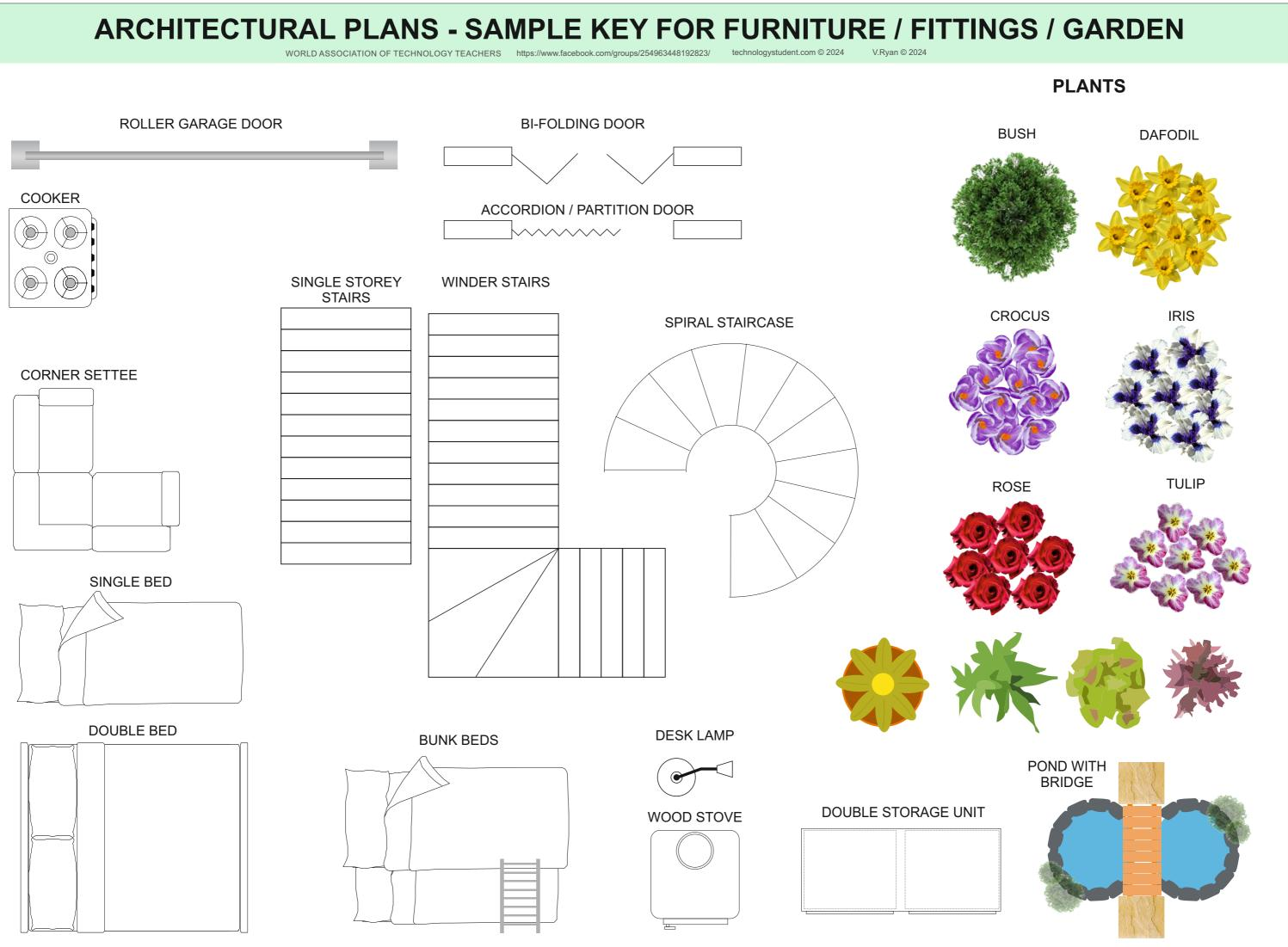




SAMPLE LAYOUTS SAMPLE - GROUND FLOOR / FIRST FLOOR

SECOND FLOOR / UPSTAIRS






DESIGNING YOUR OWN KEY FOR AN ARCHITECTURAL LAYOUT

WORLD ASSOCIATION OF TECHNOLOGY TEACHERS https://www.facebook.com/groups/254963448192823/ technologystudent.com © 2024 V.Ryan © 2024

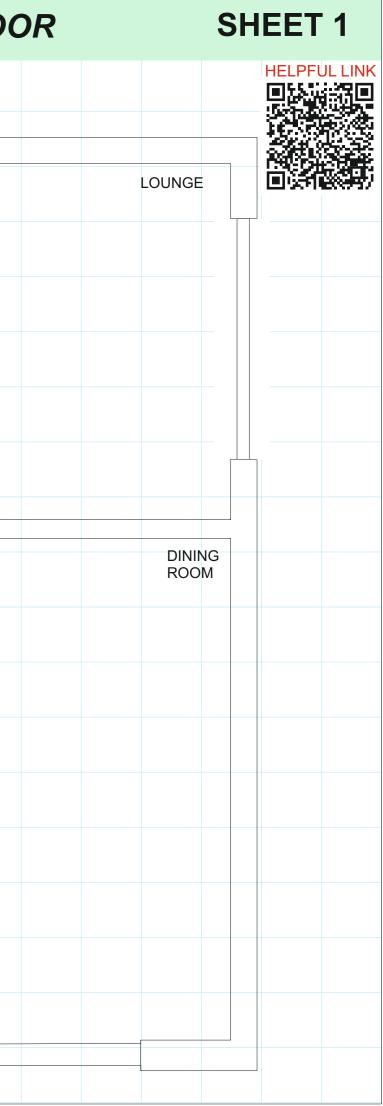
Study the furniture and fittings below. Along side each one, draw a simplified plan view (architectural view), of your own design. Remember to keep your designs simple, although you could add minor detail. One example has been drawn for you.



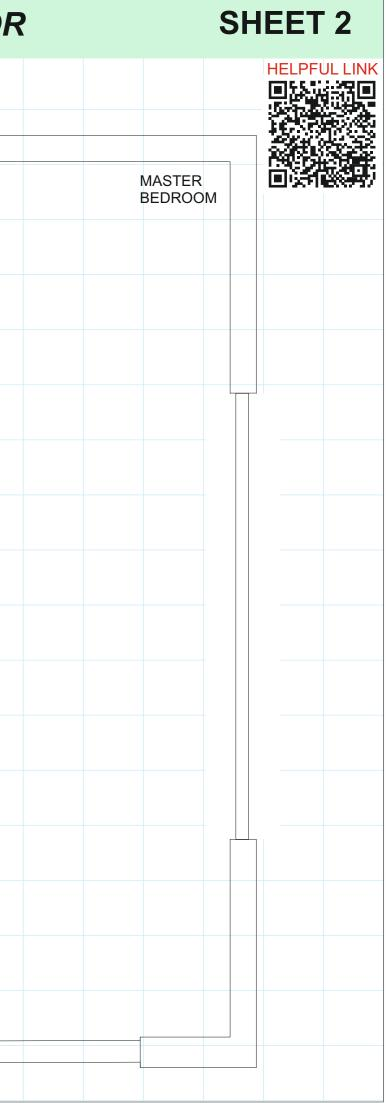
V. Ryan © 2024

BREAKFAST BAR STOOL

_PFUL I	_INK: https://technologystudent	.com/despro2/architec4.html	YOUR DESIGN	/ LAYOUT
	KITCHEN			
	GARAGE		HALL	



LPFUL LINK: https://technologystudent	WORLD ASSOCIATION OF TECHNOLOGY TEACH	PLANS - UPSTAIRS / SECOND FI IERS https://www.facebook.com/groups/254963448192823/ technologystudent.com © 2024 V.Ryan © YOUR DESIGN / LAYOUT
BEDROOM		BATHROOM
BEDROOM		

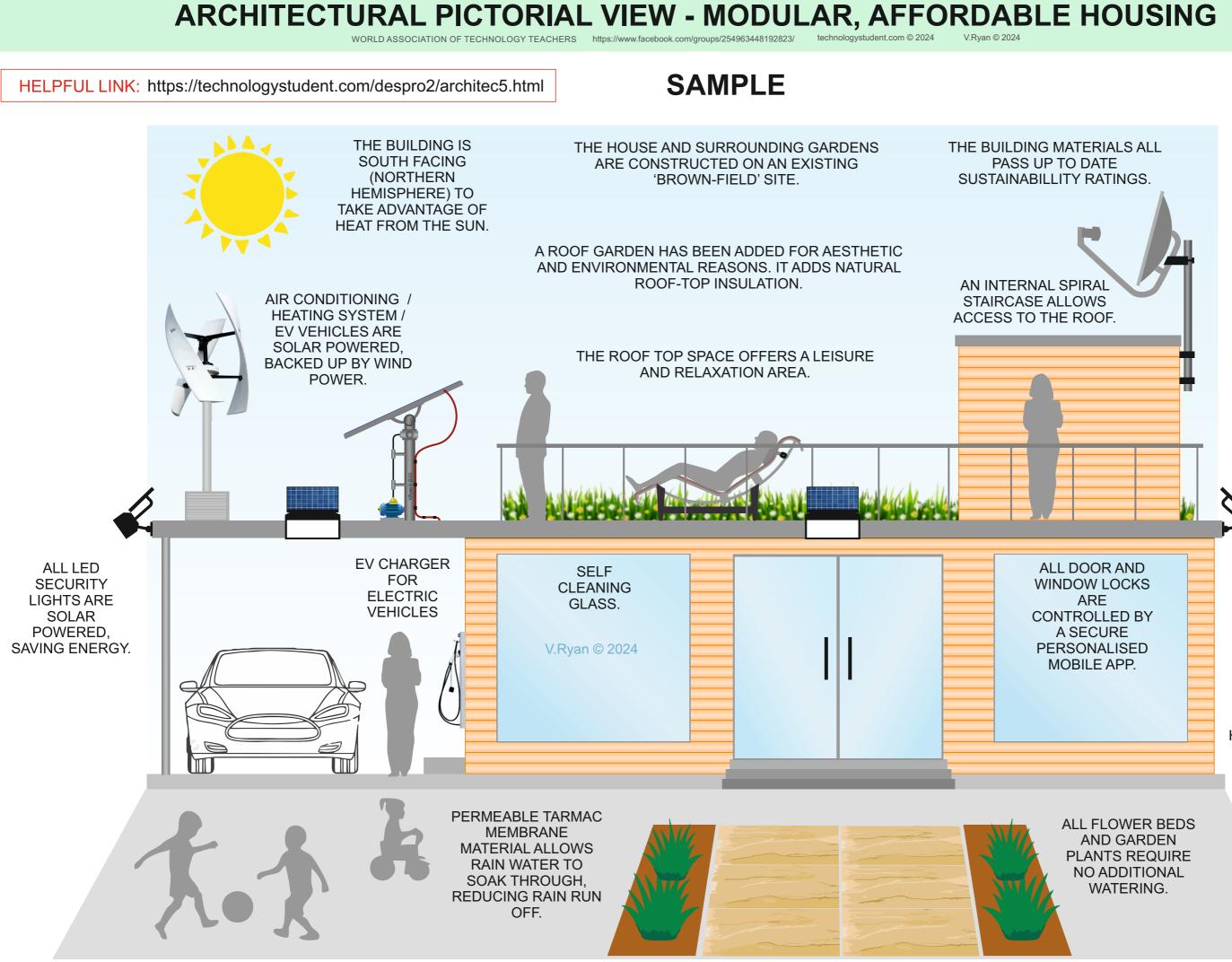


ARCHITECTURAL PICTORIAL VIEW - MODULAR, AFFORDABLE HOUSING

You are to design a small modular home, suitable for two people. It can be regarded as a 'starter home', the first affordable home that a typical person / couple purchases. Your design must be open plan, with potential use of partitions to isolate areas of floor space (for example, the sleeping area). Your 'home' should have all the essential fixtures and fittings. The building must be constructed sustainably and be environmentally friendly. A parking space and a garden / area of relaxation, are also essential.

EXAMPLES







THE HOUSE HAS SUPER FAST **INTERNET AND** SATELLITE COMMUNICATIONS.

RECYCLED AND RECONDITIONED TIMBER CLADDING.

THE WINDOWS ARE **DESIGNED TO RETAIN** HEAT WITHIN THE HOUSE IN WINTER.

THEY CAN BE ADJUSTED ELECTRONICALLY, SO THAT DIRECT HEAT FROM THE SUN IS **REFLECTED AWAY,** HELPING TO KEEP THE HOUSE COOL IN THE SUMMER.

KNOWN AS LOW-EMISSIVITY (LOW-E) WINDOWS.

YOUR ARCHITECTURAL PICTORIAL VIEW - MODULAR, AFFORDABLE HOUSING

WORLD ASSOCIATION OF TECHNOLOGY TEACHERS https://www.facebook.com/groups/254963448192823/ technologystudent.com © 2024

HELPFUL LINK: https://technologystudent.com/despro2/architec5.html

AN ARCHITECTURAL PICTORIAL VIEW, IS A 'REALISTIC' DRAWING OF A BUILDING. IT INCLUDES COLOUR, SHADE, **IMAGES OF PEOPLE AND** DETAIL. THIS TYPE OF DRAWING IS USED EARLY IN THE DESIGN PROCESS, AS AN INDICATION OF THE **DESIGN TO BE DEVELOPED. IT IS** VIEWED AND DISCUSSED BY THE ARCHITECT AND **CLIENT. ALTERATIONS** ARE THEN MADE TO THE DESIGN.

YOUR TASK

ON THIS SHEET DRAW AN ARCHITECTURAL PICTORIAL VIEW (A FRONT VIEW) OF A 'HOME' OF YOUR DESIGN. ADD NOTES TO EXPLAIN DIFFERENT ASPECTS OF THE BUILDING.

HELPFUL LINK



ARCHITECTURAL PLANS - LOW COST, OPEN PLAN, MODULAR AFFORDABLE HOUSING

oavstudent.com © 2024 https://www.facebook.com/groups/254963448192823/ WORLD ASSOCIATION OF TECHNOLOGY TEACHERS

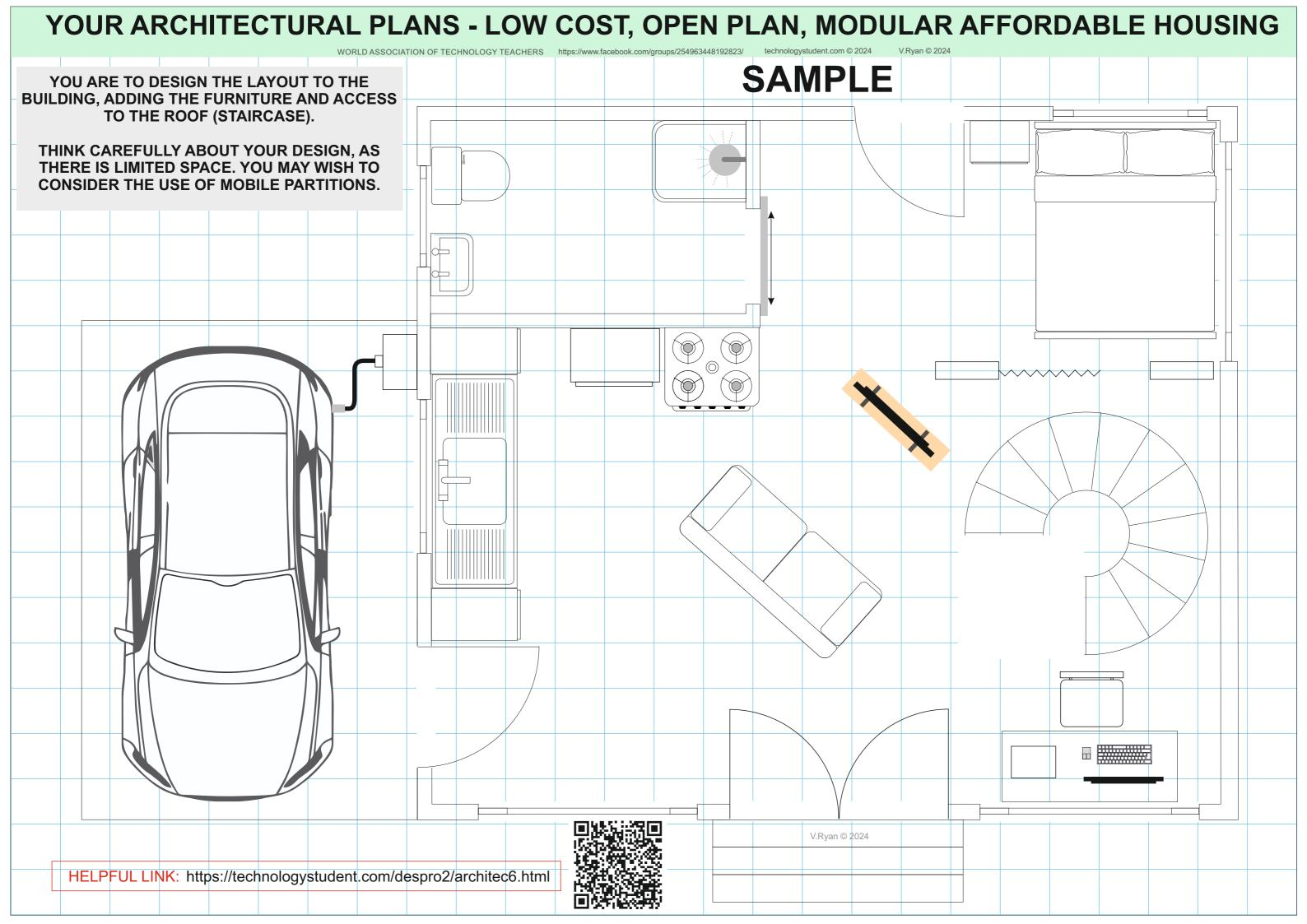
PLAN VIEW

HELPFUL LINK: https://technologystudent.com/despro2/architec6.html

Draw the front, side and plan view of your modular house design. You should have a good understanding of orthographic drawing before attempting this. This orthographic drawing has very little shade, typical of architectural outline drawings.







Ŷ	'OU	R AF	RCH	ITE	сти		L PL			OW EACHERS		JPE		, MC		LAR	A
)ESIGN G THE I								·		FLO	OR	PLA	N	
			ROOF		-												
TH	ERE IS	LIMIT	LLY AB ED SPA USE O	CE. YO	OU MAY	WISH	ТО										
	HELP	FUL LII	NK: http	os://tech	nology	student	t.com/de	espro2/	archited	6.html		228W					
	1	1	1	1			1	1	1			 					

FFORDABLE HOUSING							

YOUR GARDEN LAYOUT / DESIGN WORLD ASSOCIATION OF TECHNOLOGY TEACHERS https://www.facebook.com/groups/254963448192823/ technologystudent.com © 2024 V.Ryan © 2024	YOUR GARDEN LAYOUT / DESIGN WORLD ASSOCIATION OF TECHNOLOGY TEACHERS https://www.facebook.com/groups/254963448192823/ technologystudent.com © 2024 V.Ryan © 2024
HELPFUL LINK: https://technologystudent.com/despro2/architec1.html	HELPFUL LINK: https://technologystudent.com/despro2/architec1.html
1. What are the benefits of a well planned garden? 7 marks	2 Continued
	3. Using the internet for researchdescribe the features of a Japanese Garden. 6 marks
 Describe the plants, flowers and wildlife you would like to see in a garden of your design. Justify your selection. 8 marks 	

GARDEN LAYOUT / PLAN

WORLD ASSOCIATION OF TECHNOLOGY TEACHERS https://www.facebook.com/groups/254963448192823/ technologystudent.com © 2024 V.Ryan © 2024

HELPFUL LINK: https://technologystudent.com/despro2/architec1.html

YOUR GARDEN LAYOUT







GARDEN LAYOUT / PLAN

WORLD ASSOCIATION OF TECHNOLOGY TEACHERS https://www.facebook.com/groups/254963448192823/ technologystudent.com © 2024 V.Ryan © 2024

HELPFUL LINK: https://tech	nologystudent.com/c	despro2/architec1.html
----------------------------	---------------------	------------------------

YOUR GARDEN LAYOUT





