## **EXAMINATION QUESTION - GEARS**


WORLD ASSOCIATION OF TECHNOLOGY TEACHERS https://www.facebook.com/groups/254963448192823/

www.technologystudent.com © 2017 V.Ryan © 2017

V.Ryan © 2000 - 2017

On behalf of The World Association of Technology Teachers

W.A.T.T.



## World Association of Technology Teachers

This exercise can be printed and used by teachers and students. It is recommended that you view the website (www.technologystudent.com) before attempting the design sheet.

THESE MATERIALS CAN BE PRINTED AND USED BY TEACHERS AND STUDENTS.

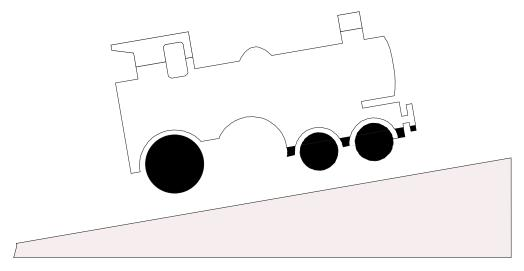
THEY MUST NOT BE EDITED IN ANY WAY OR PLACED ON ANY OTHER MEDIA INCLUDING WEB SITES AND INTRANETS. NOT FOR COMMERCIAL USE.

THIS WORK IS PROTECTED BY COPYRIGHT LAW. IT IS ILLEGAL TO DISPLAY THIS WORK ON ANY WEBSITE/MEDIA STORAGE OTHER THAN www.technologystudent.com

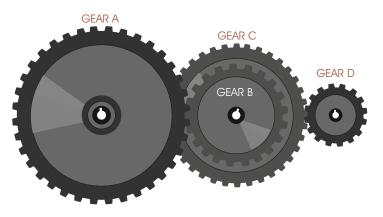
## **EXAMINATION QUESTION - GEARS**

WORLD ASSOCIATION OF TECHNOLOGY TEACHERS https://www.facebook.com/groups/254963448192823/ www.technologystudent.com @ 2017 V.Ryan @ 2017

- 7. The train shown below cannot move up hill on a normal rail system as it will slide back down. A gear system must be added to allow the train to move up steep hills and mountain railway tracks.
- 7a. Name the gear system used on mountain railway tracks.
- 7b. On the incomplete diagram below add and label the gear system you have named.



8. Name the gear system shown below.



9. Add labels to the parts indicated on the gear system below.

