
EXAMINATION PREPARATION

V.Ryan © 2000 - 2009

On behalf of The World Association of Technology Teachers

W.A.T.T.




World Association of Technology Teachers

This exercise can be printed and used by teachers and students. It is recommended that you view the website (www.technologystudent.com) before attempting the design sheet.

THESE MATERIALS CAN BE PRINTED AND USED BY TEACHERS AND STUDENTS. THEY MUST NOT BE EDITED IN ANY WAY OR PLACED ON ANY OTHER MEDIA INCLUDING WEB SITES AND INTRANETS. NOT FOR COMMERCIAL USE. THIS WORK IS PROTECTED BY COPYRIGHT LAW. IT IS ILLEGAL TO DISPLAY THIS WORK ON ANY WEBSITE/MEDIA STORAGE OTHER THAN <u>www.technologystudent.com</u>

SCALING OF IMAGES / TEXT - CHILDREN'S PARTY THEME

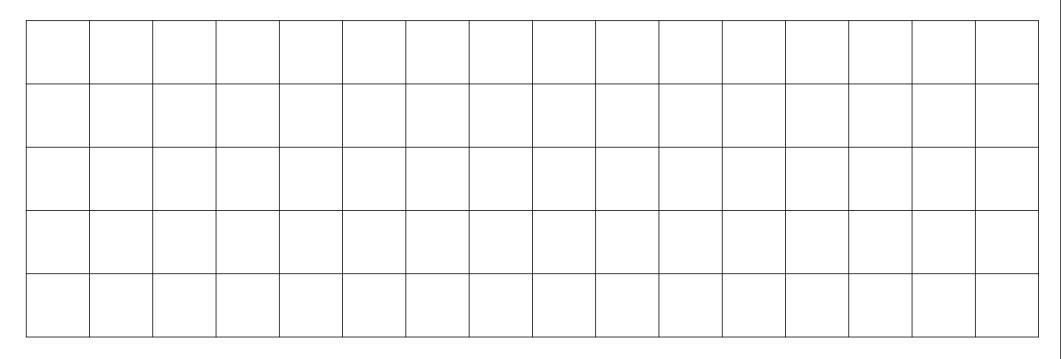
V.Ryan © 2009 World Association of Technology Teachers



The word 'Party' has been drawn by hand by a skilled graphic designer. It was originally designed for a the cover of a small leaflet. However, it has been decided to enlarge the text/images so that it can be used on a poster.

1. Complete the increase in scale by drawing the text/images in the enlarged grid seen below.

2. Add appropriate colour and shade.



This technique is used widely by graphic designers. Do you consider it as an effective graphics techniques? Explain your answer.