
REVISION CARDS - MEMPHIS DESIGN

V.Ryan © 2000 - 2013

On behalf of The World Association of Technology Teachers

W.A.T.T.



World Association of Technology Teachers

This exercise can be printed and used by teachers and students. It is recommended that you view the website (www.technologystudent.com) before attempting the design sheet.

THESE MATERIALS CAN BE PRINTED AND USED BY TEACHERS AND STUDENTS.

THEY MUST NOT BE EDITED IN ANY WAY OR PLACED ON ANY OTHER MEDIA INCLUDING WEB SITES AND INTRANETS.

NOT FOR COMMERCIAL USE.

THIS WORK IS PROTECTED BY COPYRIGHT LAW.

IT IS ILLEGAL TO DISPLAY THIS WORK ON ANY WEBSITE/MEDIA STORAGE OTHER THAN www.technologystudent.com

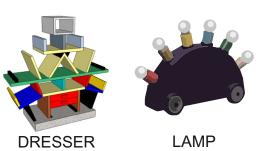
REVISION CARDS - MEMPHIS DESIGN

V.Ryan © 2013 World Association of Technology Teachers

THE MEMPHIS GROUP

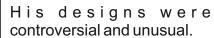
Established in the 1980s. Composed of designers based in Italy. Memphis designers, regarded aesthetics as the most important aspect of a product, not its function. Memphis designs/products can be regarded as pieces of art or exhibition pieces, not useable, practical items.

The best known 'Memphis' designer was, Ettoire Sottsass.

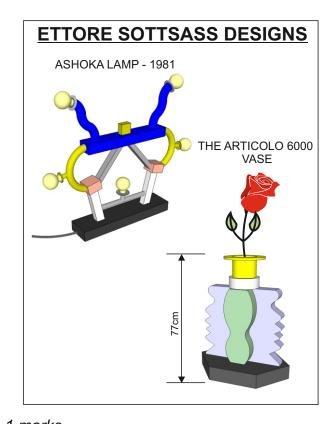


ETTORE SOTTSASS

Ettore Sottsass led the Memphis design group. He designed products that were unusual, with bright colour schemes, producing imaginary designs for everyday objects.



This Ceramic Totem was designed by Sottsass, as part of the Memphis Group.171cm in height. The ceramic finish is coated in polychrome glazes, producing a colourful reflective surface.



1. In what decade was idemphis design most popular ?	1 marks
2. For a Memphis designer, how important is a product's aesthetics compared to it's functions?	3 marks
3. Who was Ettore Sottsass? 1 marks	
4. Name and describe one of Ettore Scottsass's designs? 3 marks	