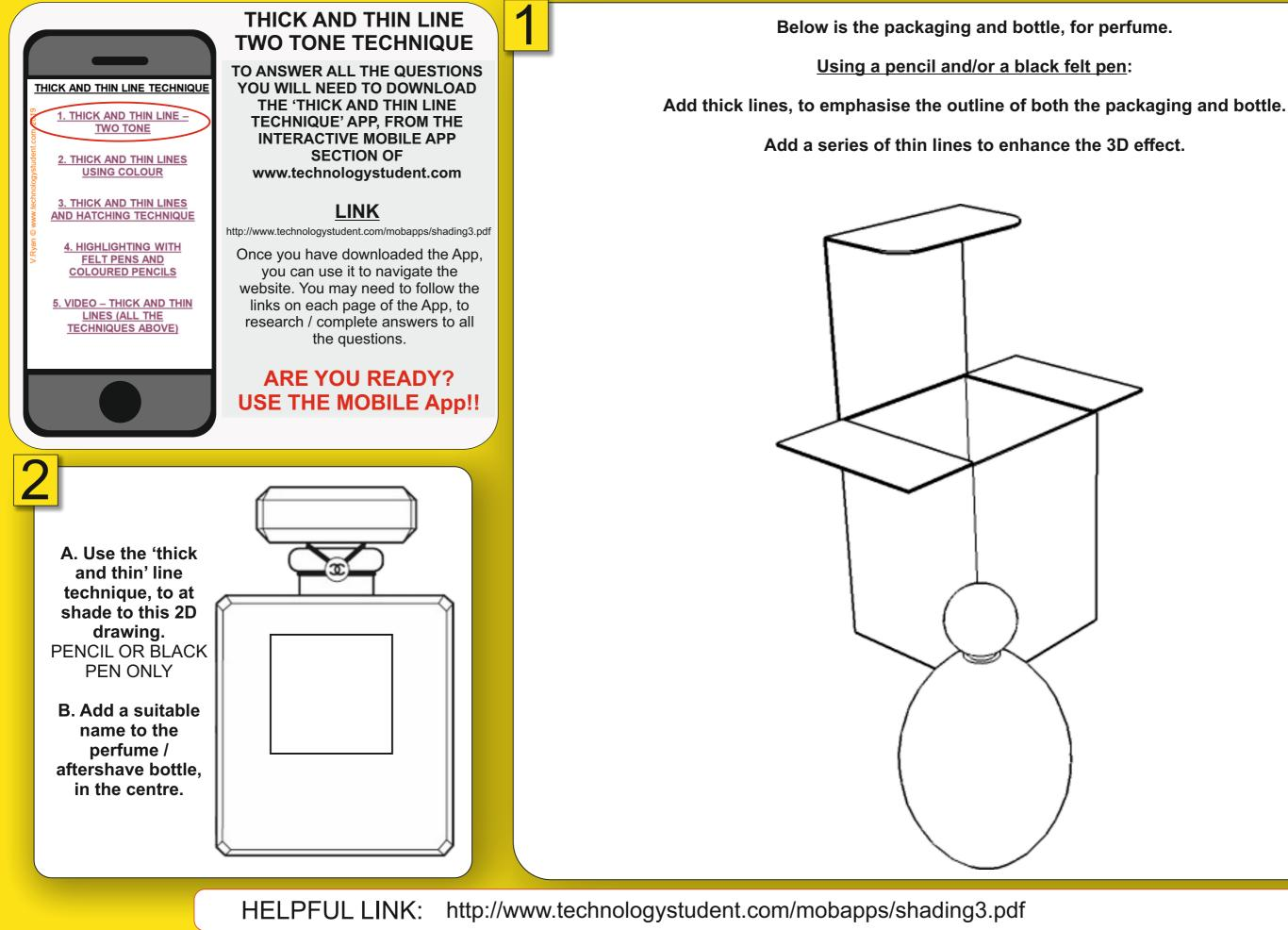
SMART LEARNING - FOR USE WITH THE MOBILE INTERACTIVE PDF Apps FROM www.technologystudent.com

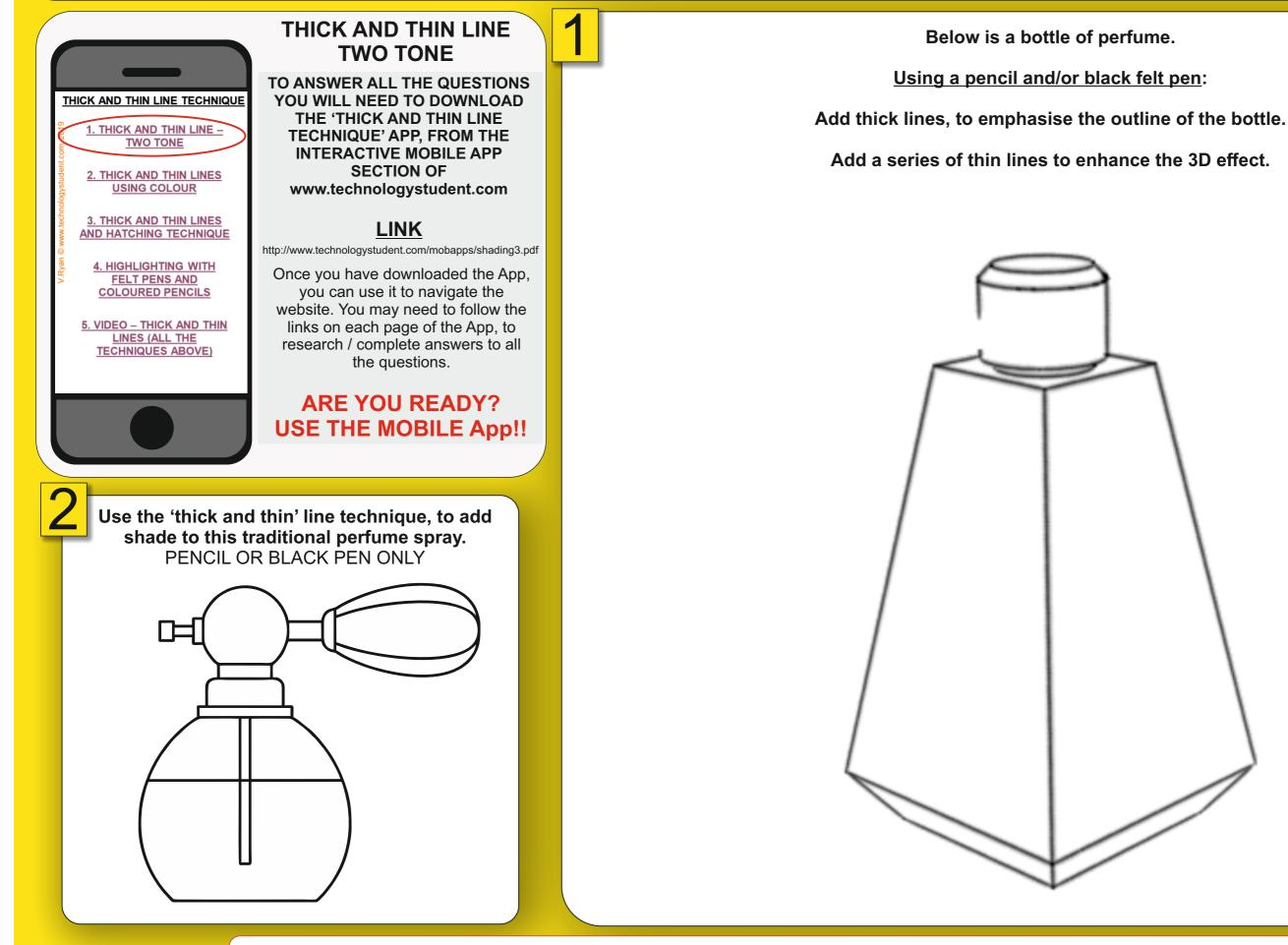
WORLD ASSOCIATION OF TECHNOLOGY TEACHERS https://www.facebook.com/groups/254963448192823/ www.technologystudent.com © 2020 V.Ryan © 2020





SMART LEARNING - FOR USE WITH THE MOBILE INTERACTIVE PDF Apps FROM www.technologystudent.com https://www.facebook.com/groups/254963448192823/ www.technologystudent.com © 2020 V.Rvan © 2020

WORLD ASSOCIATION OF TECHNOLOGY TEACHERS



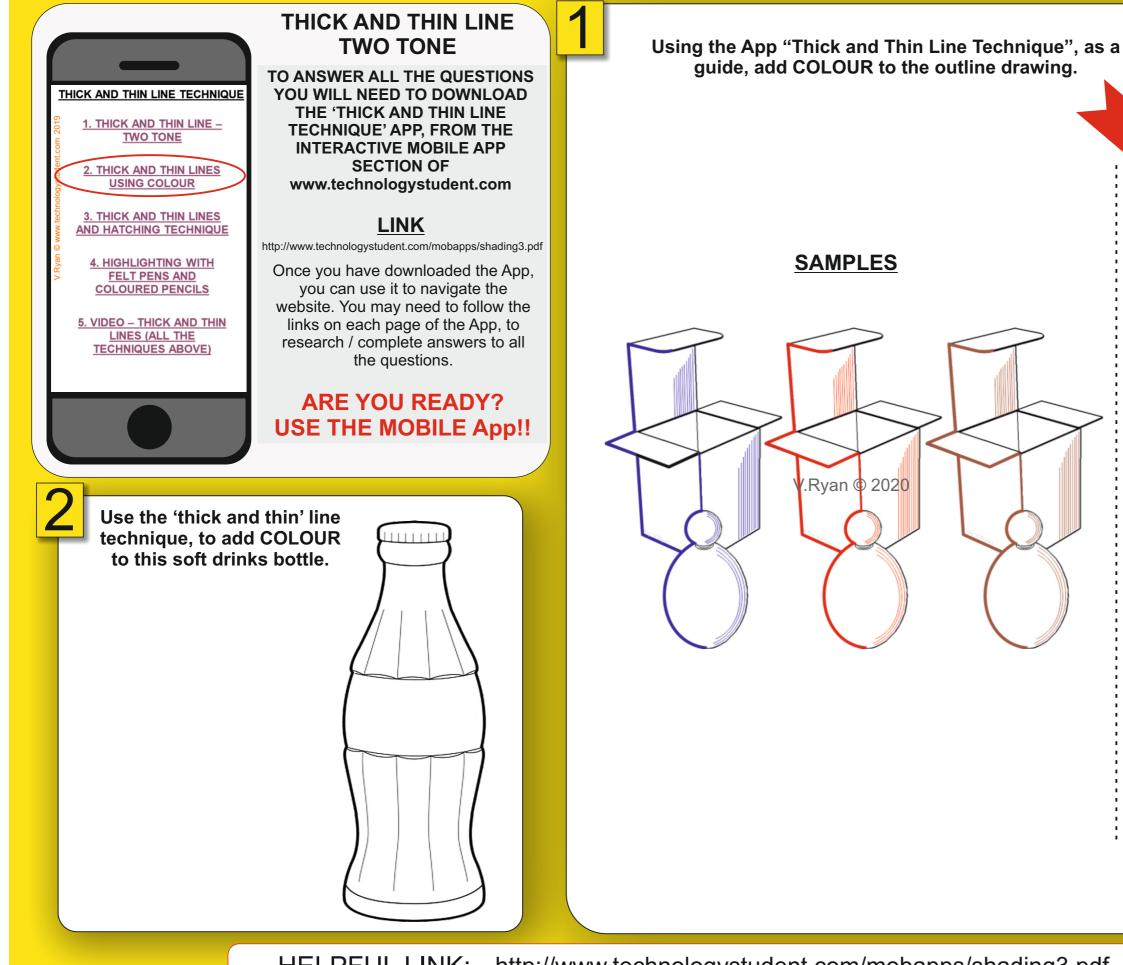


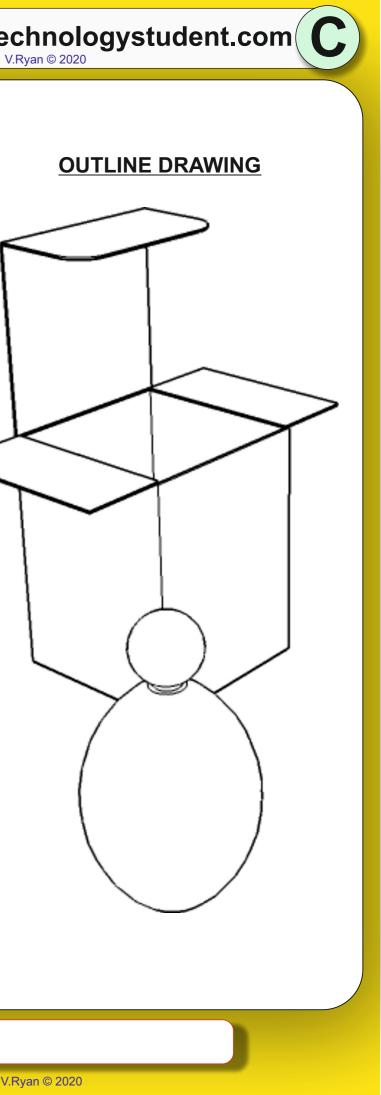




SMART LEARNING - FOR USE WITH THE MOBILE INTERACTIVE PDF Apps FROM www.technologystudent.com https://www.facebook.com/groups/254963448192823/ www.technologystudent.com © 2020 V.Ryan © 2020

WORLD ASSOCIATION OF TECHNOLOGY TEACHERS





SMART LEARNING - FOR USE WITH THE MOBILE INTERACTIVE PDF Apps FROM www.technologystudent.com

WORLD ASSOCIATION OF TECHNOLOGY TEACHERS

THICK AND THIN LINES HATCHING TECHNIQUE TO ANSWER ALL THE QUESTIONS YOU WILL NEED TO DOWNLOAD THICK AND THIN LINE TECHNIQUE THE 'THICK AND THIN LINE 1. THICK AND THIN LINE -**TECHNIQUE' APP, FROM THE** TWO TONE **INTERACTIVE MOBILE APP** SECTION OF 2. THICK AND THIN LINES www.technologystudent.com **USING COLOUR** 3. THICK AND THIN LINES LINK AND HATCHING TECHNIQU http://www.technologystudent.com/mobapps/shading3.pdf 4. HIGHLIGHTING WITH Once you have downloaded the App, FELT PENS AND you can use it to navigate the COLOURED PENCILS website. You may need to follow the links on each page of the App, to <u> 5. VIDEO – THICK AND THIN</u> LINES (ALL THE research / complete answers to all TECHNIQUES ABOVE) the questions. **ARE YOU READY? USE THE MOBILE App!!** Use 'thick and thin' lines and hatching, to add colour / shade, to the sketch of the coffee cup.

https://www.facebook.com/groups/254963448192823/ www.technologystudent.com © 2020 V.Ryan © 2020


Below are two coffee cups.

Add thick lines, to emphasise the outline of each cup. Add thin lines to enhance the 3D effect. One cup should be completed using a <u>black pen / pencil</u> AND the other, using coloured pencils / coloured pens.

In addition, use the hatching technique.

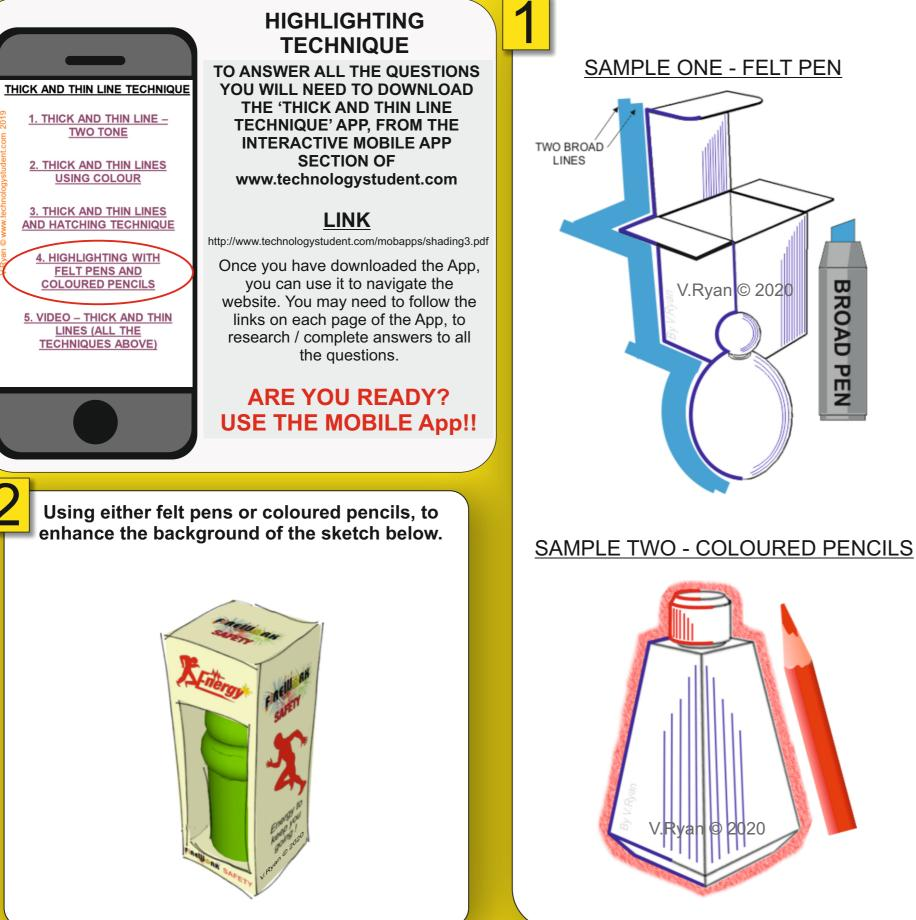
BLACK PEN / PENCIL





SMART LEARNING - FOR USE WITH THE MOBILE INTERACTIVE PDF Apps FROM www.technologystudent.com https://www.facebook.com/groups/254963448192823/ www.technologystudent.com © 2020 V.Ryan © 2020

WORLD ASSOCIATION OF TECHNOLOGY TEACHERS



SAMPLE ONE - FELT PEN

BROAD PEN

Using broad felt pens or coloured pencils, highlight the 'background' of the packaging and bottles below.

Use the App "Thick and Thin Line Technique" to learn about this important 'highlighting' technique.

