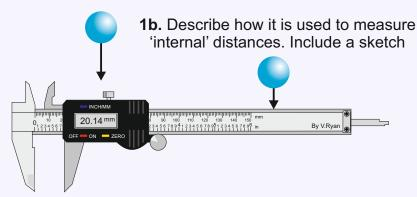
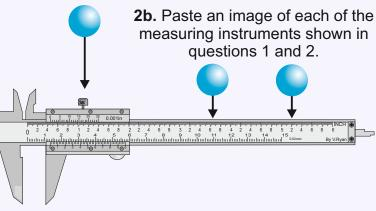
CLICK ON THE SMALL CIRCLES FOR LINKS TO USEFUL INFORMATION.

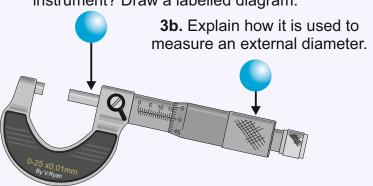
1a. Name this instrument and briefly explain its function.



2a. Name this instrument and explain how it differs from the one above.



3a. What is the name of this measuring instrument? Draw a labelled diagram.




PRECISION MEASURING INSTRUMENTS

RLD ASSOCIATION OF TECHNOLOGY TEACHERS https://www.facebook.com/groups/2


riha tha usa '

www.technologystudent.com © 2021 V.Ryan © 2021

4a. Name and describe the use of both instruments shown here.



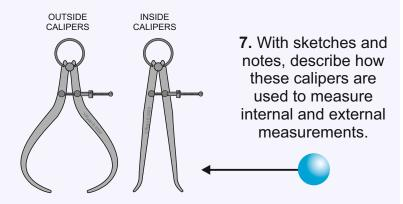
4b. What are these instruments called?



5. Explain how spring dividers are used to measure accurately. Include a sketch.



6. How are firm odd-leg calipers (jenny calipers), used to scribe a measurement on the surface of sheet metal? Include a sketch and explain the use of engineers blue.



8. With the aid of notes and sketches, explain how the trammel shown below, is used to accurately draw / scribe a circle.

