
WHERE POSSIBLE, ANSWER THE QUESTIONS WITH NOTES AND SKETCHES / IMAGES. CLICK ON THE PEOPLE FOR HELPFUL LINKS.

JEWELLERY AND SILVERSMITHING - KNOWLEDGE MAP ONE

WORLD ASSOCIATION OF TECHNOLOGY TEACHERS

https://www.facebook.com/groups/2549634481928

www.technologystudent.com © 2022 V.Ryan © 2022





Include a sketch of the Bow Drill

2. WHAT IS A PENDANT DRILL?



Paste an image of this drill.

3. HOW CAN A PIN VICE BE USED?



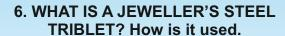
Add a sketch to support your answer.

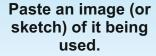
4. LIST SIX TYPES OF PLIERS USED BY A JEWELLER.



5. SELECT ONE PAIR OF PLIERS AND EXPLAIN HOW THEY ARE USED.







7. WHAT IS A
JEWELLER'S ROLLING
MILL? Include images
of textures it produces.

8. EXPLAIN THE USE OF A DOMING BLOCK AND PUNCHES.



9. HOW IS A PIERCING SAW USED?



10. PASTE AN IMAGE OF A NEEDLE FILE SET?



Include an explanation of their use.

11. HOW DOES A
JEWELLER use TINSNIPS?
Include an image.

12. EXPLAIN
THE FUNCTION
OF BENCH
SHEARS.

