
FELT PEN SHADING

V.Ryan © 2000 - 2008

On behalf of The World Association of Technology Teachers

W.A.T.T.



World Association of Technology Teachers

The 'Felt Pen Shading Exercise' can be printed and used by teachers and students. It is recommended that you view the website section 'Graphics' (www.technologystudent.com) before attempting the design sheet.

THESE MATERIALS CAN BE PRINTED AND USED BY TEACHERS AND STUDENTS.

THEY MUST NOT BE EDITED IN ANY WAY OR PLACED ON ANY OTHER MEDIA INCLUDING WEB SITES AND INTRANETS.

NOT FOR COMMERCIAL USE.

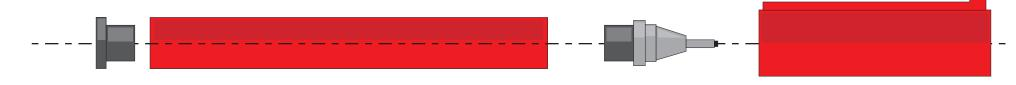
THIS WORK IS PROTECTED BY COPYRIGHT LAW.

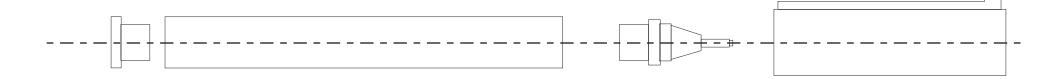
IT IS ILLEGAL TO DISPLAY THIS WORK ON ANY WEBSITE/MEDIA STORAGE OTHER THAN www.technologystudent.com

FELT PEN SHADING EXERCISE

Complete the two shading exercises using felt pens. Remember to use both fine and brush type felt pens to produce a 3D effect.

1. EXPLODED DRAWING





2. ASSEMBLED PEN

