
HOUSE PLAN DESIGN

V.Ryan © 2000 - 2008

On behalf of The World Association of Technology Teachers

W.A.T.T.



World Association of Technology Teachers

The 'House Plan Exercise' can be printed and used by teachers and students. It is recommended that you view the website section 'Graphics' (www.technologystudent.com) before attempting the design sheet.

THESE MATERIALS CAN BE PRINTED AND USED BY TEACHERS AND STUDENTS. THEY MUST NOT BE EDITED IN ANY WAY OR PLACED ON ANY OTHER MEDIA INCLUDING WEB SITES AND INTRANETS. NOT FOR COMMERCIAL USE. THIS WORK IS PROTECTED BY COPYRIGHT LAW. IT IS ILLEGAL TO DISPLAY THIS WORK ON ANY WEBSITE/MEDIA STORAGE OTHER THAN www.technologystudent.com


ARCHITECTURAL DESIGN TASK

V.Ryan © 2008 World Association of Technology Teachers

You are to design the arrangement of furniture, fixtures and fittings of a typical detached house. The house has two floors with the dining room, kitchen etc... downstairs and the bedrooms and bathroom upstairs.

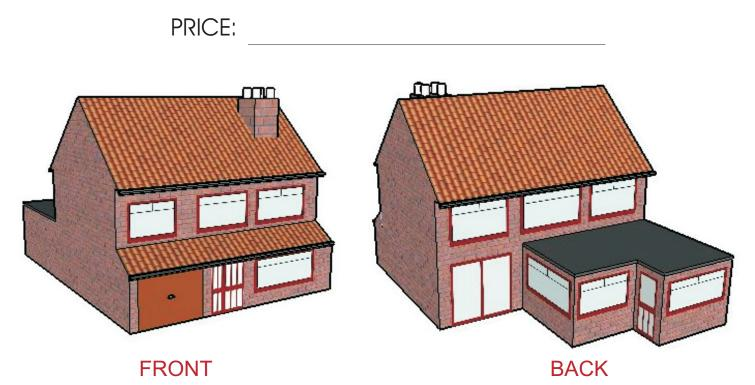
Look at the sample key. This shows how a variety of furniture, fixtures and fittings look from a plan view (birds eye view). You can use examples from the key or develop your own designs. Think carefully about the furniture, fixtures and fittings and their style.

Keep in mind that there are certain pieces of furniture, fixtures and fittings that are essential in any house. List below some that you think are essential.



Houses are very expensive in this location. It is said that a house is the most expensive single item a person / couple will ever buy.

Write down what you consider to be the price of the house seen below.



Would you prefer to own a detached house in a residential area (a housing estate) or a small flat in an exclusive riverside location? Explain your answer.

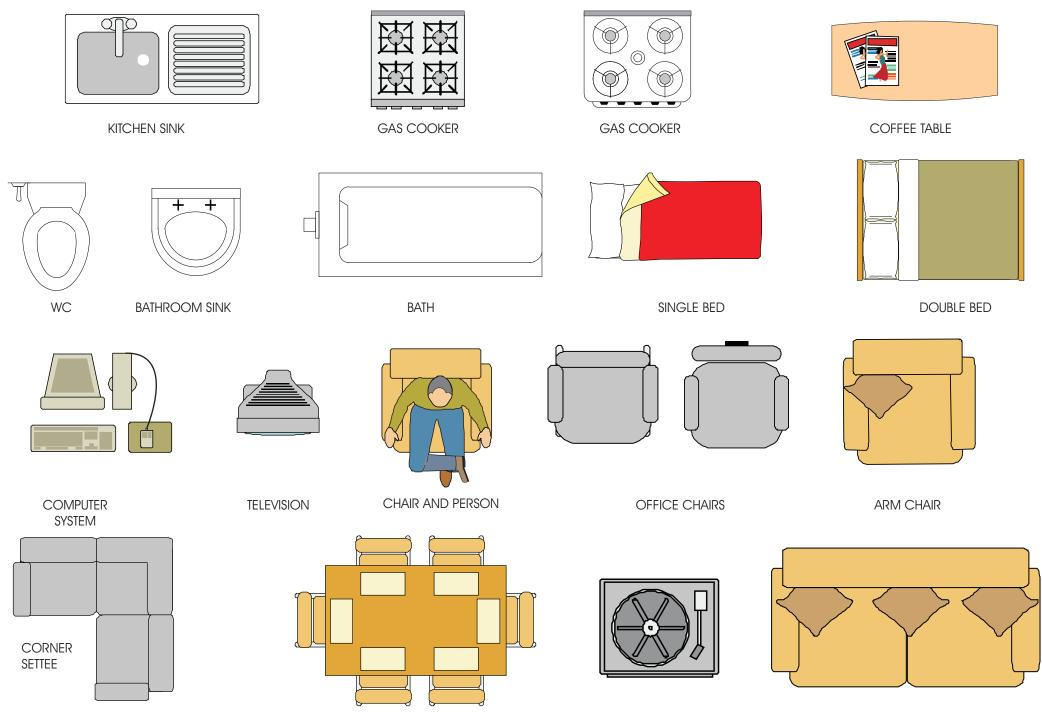
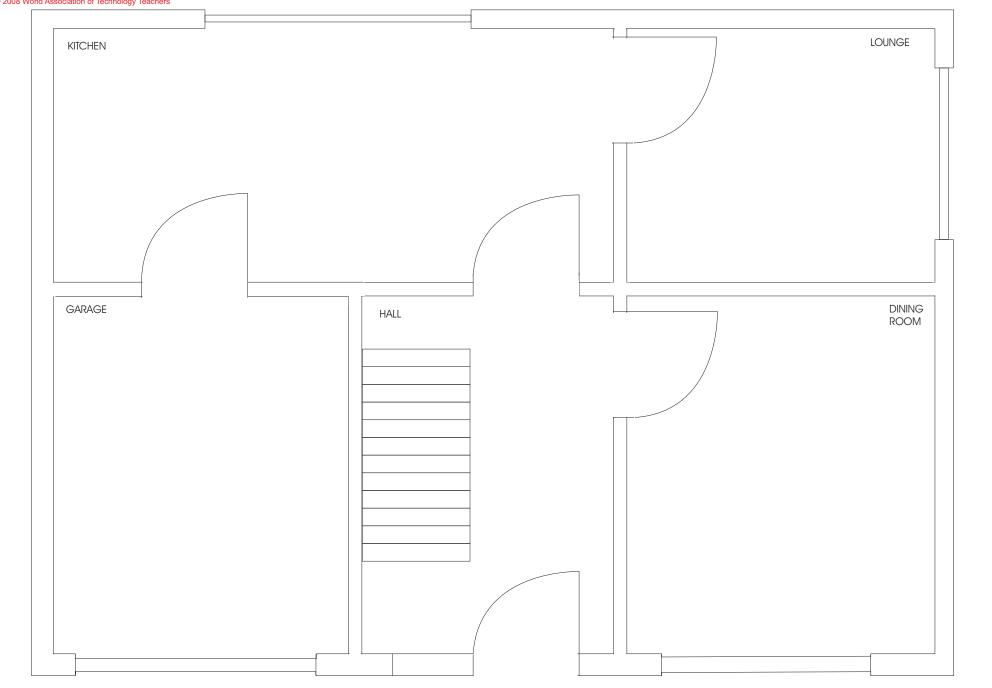


TABLE AND CHAIRS

RECORD PLAYER

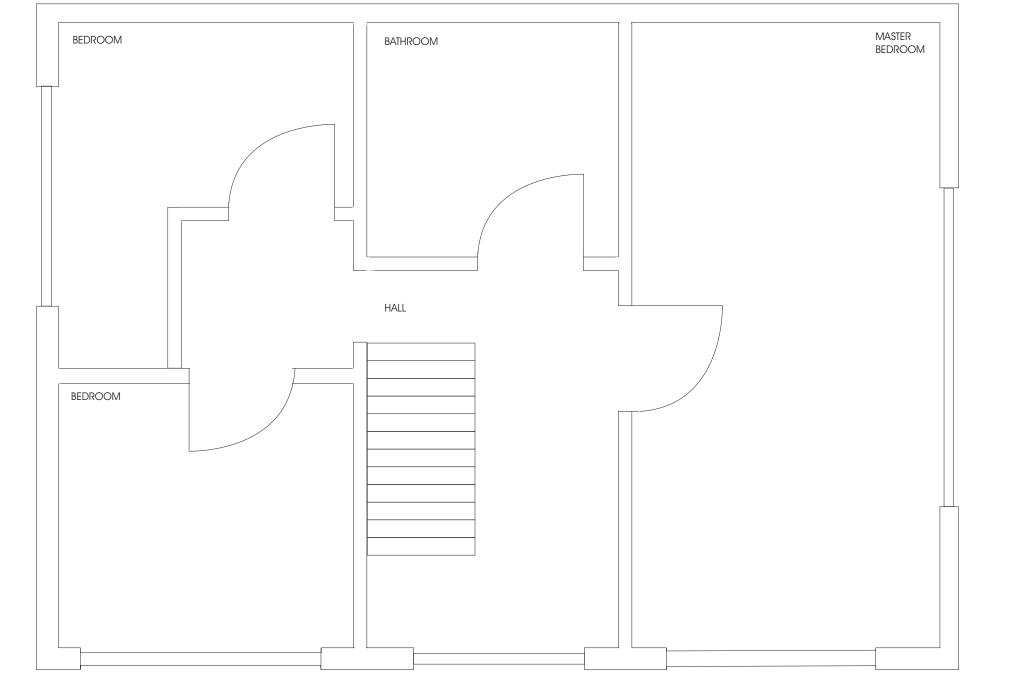
TWO SEATER SETTEE



NAME

GROUND FLOOR

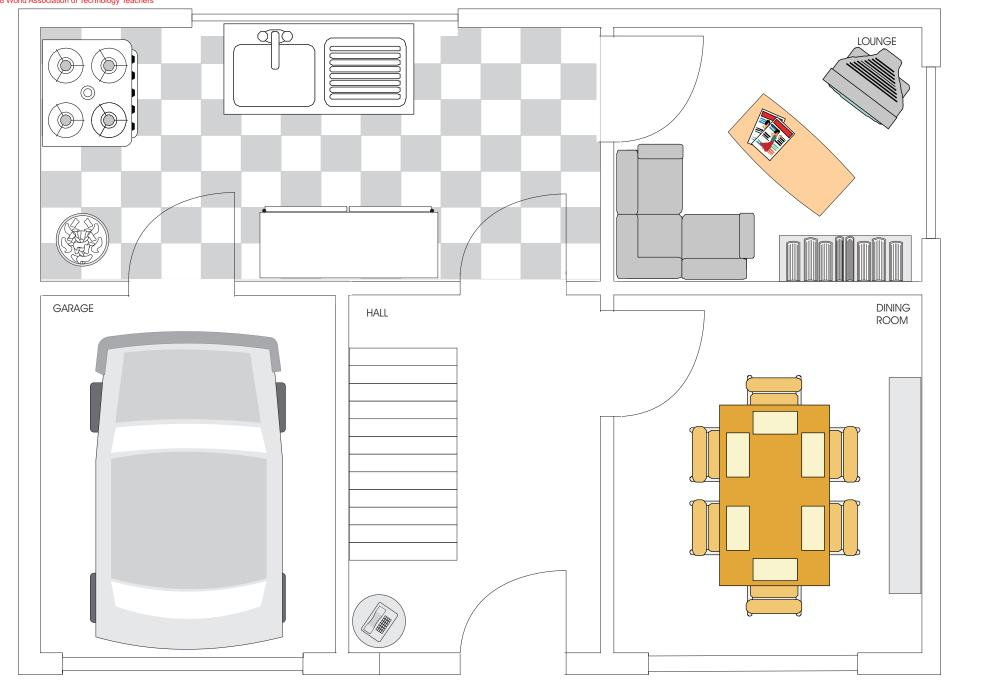
DATE



NAME

SECOND FLOOR

DATE



NAME

SAMPLE

DATE