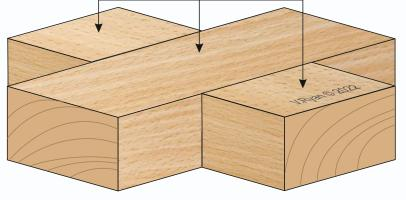
technologystudent.com © 2023 https://www.facebook.com/groups/254963448192823/

V.Ryan © 2023

CROSS HALVING JOINT - ASSEMBLED VIEW

WORLD ASSOCIATION OF TECHNOLOGY TEACHERS

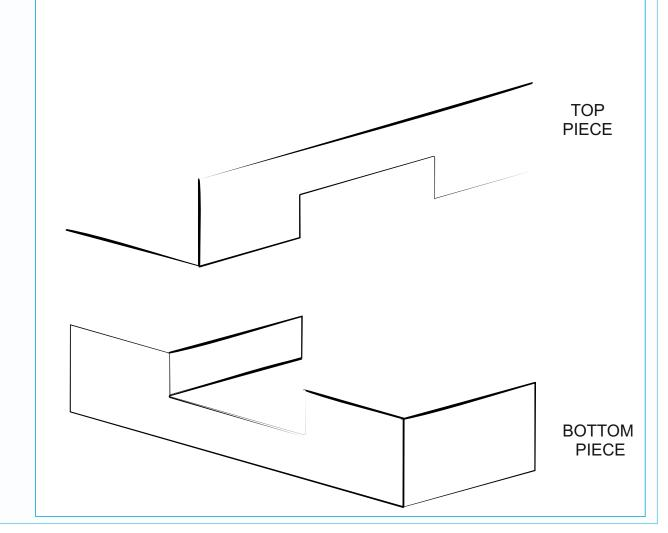




Detailed drawings of a common woodworking joint called a cross halving joint, are seen opposite.

Using a ruler and pencil / ink pen OR freehand (without a ruler), complete the sketch of the exploded view.

YOUR - EXPLODED VIEW

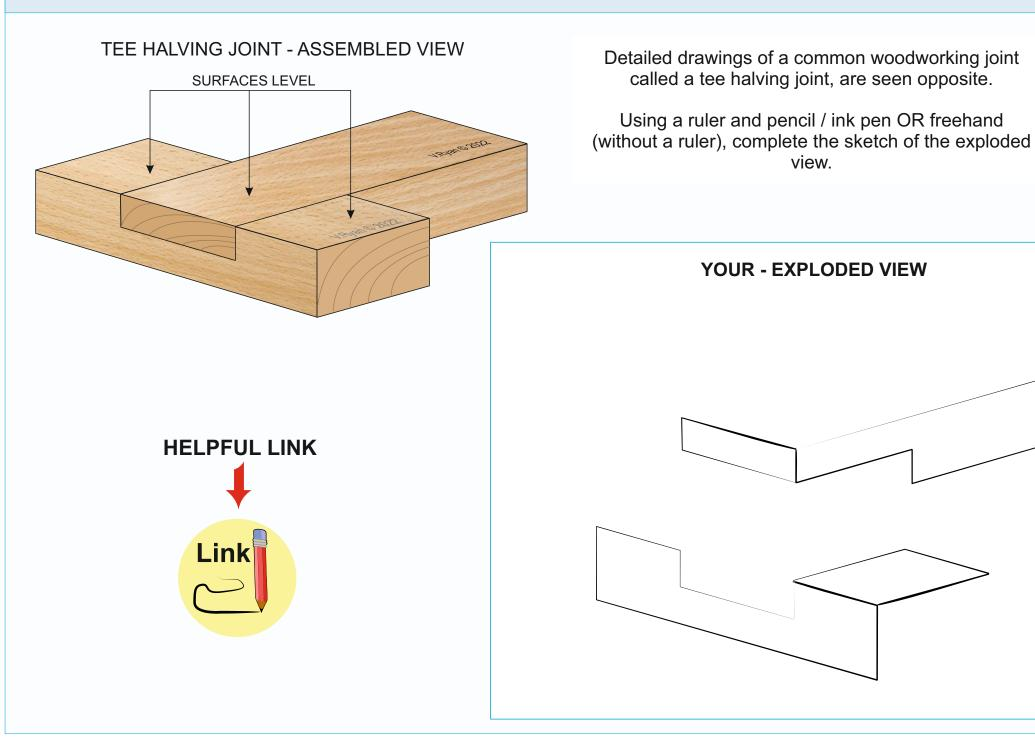


HELPFUL LINK Link

WORLD ASSOCIATION OF TECHNOLOGY TEACHERS https://www

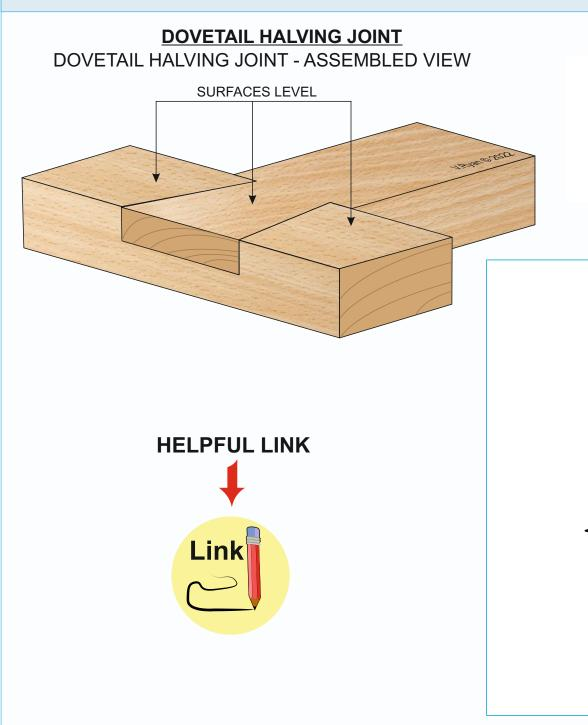
https://www.facebook.com/groups/254963448192823/

technologystudent.com © 2023 V.Ryan © 2023



WORLD ASSOCIATION OF TECHNOLOGY TEACHERS https://www.facebook.com/groups/254963448192823/ technologystud

technologystudent.com © 2023 V.Ryan © 2023



Detailed drawings of a common woodworking joint called a dovetail halving joint, are seen opposite.

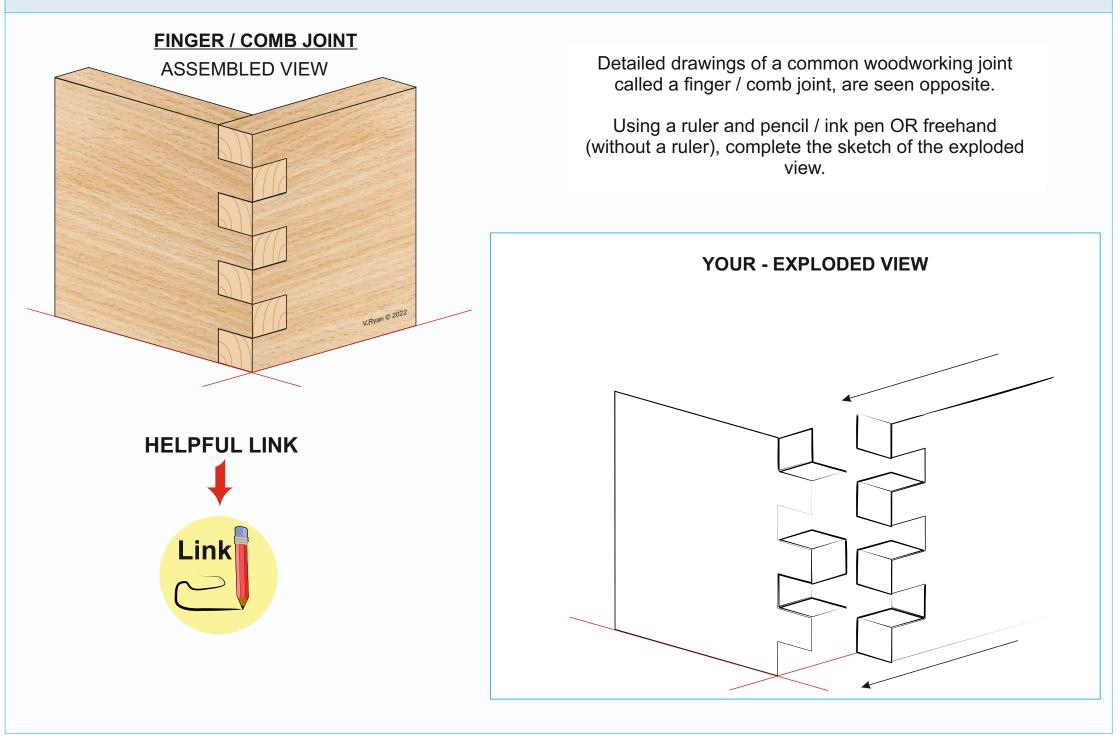
Using a ruler and pencil / ink pen OR freehand (without a ruler), complete the sketch of the exploded view.

YOUR - EXPLODED VIEW

WORLD ASSOCIATION OF TECHNOLOGY TEACHERS

https://www.facebook.com/groups/254963448192823/

technologystudent.com © 2023 V.Ryan © 2023



WORLD ASSOCIATION OF TECHNOLOGY TEACHERS

https://www.facebook.com/groups/254963448192823/

technologystudent.com © 2023 V.Ryan © 2023

