
EXAMINATION PREPARATION

V.Ryan © 2000 - 2009

On behalf of The World Association of Technology Teachers

W.A.T.T.



World Association of Technology Teachers

This exercise can be printed and used by teachers and students. It is recommended that you view the website (www.technologystudent.com) before attempting the design sheet.

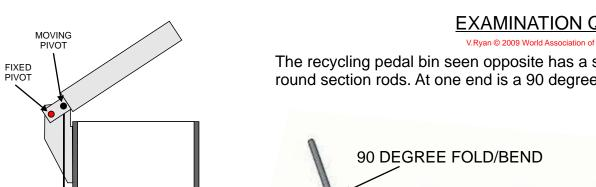
THESE MATERIALS CAN BE PRINTED AND USED BY TEACHERS AND STUDENTS.

THEY MUST NOT BE EDITED IN ANY WAY OR PLACED ON ANY OTHER MEDIA INCLUDING WEB SITES AND INTRANETS.

NOT FOR COMMERCIAL USE.

THIS WORK IS PROTECTED BY COPYRIGHT LAW.

IT IS ILLEGAL TO DISPLAY THIS WORK ON ANY WEBSITE/MEDIA STORAGE OTHER THAN www.technologystudent.com



PEDAL

MOVING PIVOT

SLOT IN

OUTER SKIN


OF BIN

MOVING PIVOT

EXAMINATION QUESTION

V.Ryan © 2009 World Association of Technology Teachers

The recycling pedal bin seen opposite has a simple but effective mechanism composed of two mild steel round section rods. At one end is a 90 degree bend and at the other an 'eye' has been formed.



STAGE ONE	STAGE TWO	STAGE THREE
STAGE FOUR	STAGE FIVE	STAGE SIX